# **PORTHOTECH**



Anatomically Designed Orthopedic Trauma Implants
Innovative Technology Promising High Quality Products

## **INDICATIONS**

- Cannulated Screw System
- Indications
- 4.0/5.0/6.5 Cannulated Screw ( CCS )

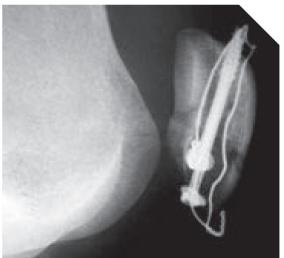
Fixation of fractures with medium fragments, e.g.:

- Metatarsal fractures (Foot)
- Patella fracture (Knee)
- Pelvic fracture
- Femur fracture

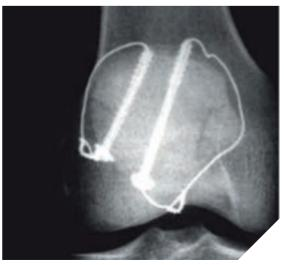


# Multi-Fix Cannulated Screw System X-ray View










# Multi-Fix Cannulated Screw System (CCS)







### Ø 4.0 mm Cannulated Screw System



#### Ø 4.0 Cannulated Screw List

SU40012	Can. Screw 4.0 x 5 x 12mm
SU40014	Can. Screw 4.0 x 5 x 14mm
SU40016	Can. Screw 4.0 x 5 x 16mm
SU40018	Can. Screw 4.0 x 6 x 18mm
SU40020	Can. Screw 4.0 x 6 x 20mm
SU40022	Can. Screw 4.0 x 8 x 22mm
SU40024	Can. Screw 4.0 x 8 x 24mm
SU40026	Can. Screw 4.0 x 10 x 26mm
SU40028	Can. Screw 4.0 x 10 x 28mm
SU40030	Can. Screw 4.0 x 12 x 30mm
SU40035	Can. Screw 4.0 x 12 x 35mm
SU40040	Can. Screw 4.0 x 14 x 40mm
SU40045	Can. Screw 4.0 x 14 x 45mm
SU40050	Can. Screw 4.0 x 16 x 50mm
SU40055	Can. Screw 4.0 x 16 x 55mm
SU40060	Can. Screw 4.0 x 16 x 60mm
SU40065	Can. Screw 4.0 x 16 x 65mm
SU40070	Can. Screw 4.0 x 16 x 70mm
SU40D	Can. Screw 4.0 Washer

#### Ø 4.0 Cannulated Screw - Instrument

IS14-01	4.0 Cannulated Screw Case
IS14-02	4.0 Cannulted Driver
IS14-03	4.0 Cannulated Power Driver
IS14-04	4.0 Cannulated Reamer
IS14-05	4.0 Locking Driver
IS14-06	4.0 Guide
IS14-07	4.0 Guide Pin
IS14-08	4.0 Depth Gauge

### Ø 5.0 mm Cannulated Screw System



### Ø 5.0 Cannulated Screw List

SU50024	Can. Screw 5.0 x 12 x 24mm
SU50026	Can. Screw 5.0 x 12 x 26mm
SU50028	Can. Screw 5.0 x 14 x 28mm
SU50030	Can. Screw 5.0 x 14 x 30mm
SU50034	Can. Screw 5.0 x 16 x 34mm
SU50038	Can. Screw 5.0 x 16 x 38mm
SU50042	Can. Screw 5.0 x 20 x 42mm
SU50046	Can. Screw 5.0 x 20 x 46mm
SU50050	Can. Screw 5.0 x 20 x 50mm
SU50055	Can. Screw 5.0 x 20 x 55mm
SU50060	Can. Screw 5.0 x 20 x 60mm
SU50065	Can. Screw 5.0 x 20 x 65mm
SU50070	Can. Screw 5.0 x 20 x 70mm
SU50D	Can. Screw 5.0 Washer

### Ø 5.0 Cannulated Screw - Instrument

IS15-01	5.0 Cannulated Screw Case
IS15-02	5.0 Cannulted Driver
IS15-03	5.0 Cannulated Power Driver
IS15-04	5.0 Cannulated Reamer
IS15-05	5.0 Locking Driver
IS15-06	5.0 Guide
IS15-07	5.0 Guide Pin
IS15-08	5.0 Depth Gauge

#### Ø 6.5mm Cannulated Screw System



## Ø 6.5 Cannulated Screw List

SU65035	Can. Screw 6.5 x 16 x 35mm
SU65040	Can. Screw 6.5 x 20 x 40mm
SU65045	Can. Screw 6.5 x 20 x 45mm
SU65050	Can. Screw 6.5 x 20 x 50mm
SU65055	Can. Screw 6.5 x 20 x 55mm
SU65060	Can. Screw 6.5 x 20 x 60mm
SU65065	Can. Screw 6.5 x 20 x 65mm
SU65070	Can. Screw 6.5 x 20 x 70mm
SU65075	Can. Screw 6.5 x 20 x 75mm
SU65080	Can. Screw 6.5 x 20 x 80mm
SU65085	Can. Screw 6.5 x 20 x 85mm
SU65090	Can. Screw 6.5 x 20 x 90mm
SU65095	Can. Screw 6.5 x 20 x 95mm
SU650100	Can. Screw 6.5 x 20 x 100mr
SU650105	Can. Screw 6.5 x 20 x 105mr
SU650110	Can. Screw 6.5 x 20 x 110mr
SU65D	Can. Screw 6.5 Washer

#### Ø 6.5 Cannulated Screw - Instrument

IS16-01	6.5 Cannulated Screw Case
IS16-02	6.5 Cannulted Driver
IS16-03	6.5 Cannulated Power Driver
IS16-04	6.5 Cannulated Reamer
IS16-05	6.5 Locking Driver
IS16-06	6.5 Guide
IS16-07	6.5 Guide Pin
IS16-08	6.5 Depth Gauge

# Multi-Fix Cannulated Screw System - instruments

